

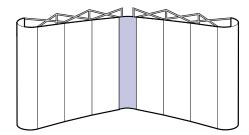


ARTWORK TEMPLATE: Kit 5 L-Shaped 3m x 3m

Actual Size: 6116mm x 2225mm

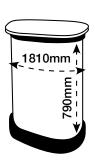
Quarter Size Artwork: 1529mm x 556.25mm

673mm		733mm	733mm	733mm	372mm	733mm	733mm	733mm	6	373mm	_
AREA NOT VISIBLE FROM FRONT	CURVED "D" END								ONB "D" END	↑ MEA NOT VISIBLE FROM FRONT ↓	2225mm — •
6116mm —————————————————————————————————											



CHECKLIST

- Create document at quarter size and save as a high resolution PDF or EPS file.
- Please use either Adobe Illustrator or Adobe InDesign to create your artwork.
- Position all text or logos 450mm away from the left and right side of the pop-up as this wraps around the back.
- Do not add any crop marks, registration marks, panel lines or outside bleed.
- Please make sure all pictures and graphics are embedded in the artwork.
- Create as one piece of artwork rather than individual panels.
- Supply in CMYK colour mode.
- PLEASE CONVERT ALL TEXT TO OUTLINES.



Graphic wrap template is on the following page





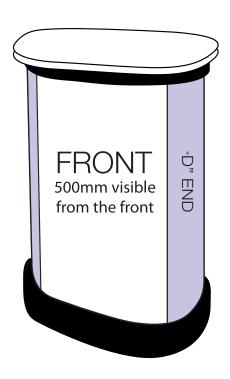
ARTWORK TEMPLATE: Graphic Wrap

Actual Size: 1810mm x 790mm

655mm	500mm	655mm	_				
"D" END	FRONT 500mm visible from the front	QNA "O"	◆ 790mm				
■ 1810mm ■							

CHECKLIST

- Document size is 1810mm (wide) x 790mm (high).
- Supply as a high resolution PDF or EPS file.
- Do not add any crop marks, registration marks, panel lines or outside bleed.
- Supply in CMYK colour mode.
- PLEASE CONVERT ALL TEXT TO OUTLINES.



PANEL 1: D-end	PANEL 2: Front	PANEL 3: Front	PANEL 4: Front	PANEL 5: Bridging	PANEL 6: Front	PANEL 7: Front	PANEL 8: Front	PANEL 9: D-end
			3 x 3r	n L-s	hape			
Not visible from front								Not visible from front

Wrap Template

Front